

THE ECONOMY AT A GLANCE

ECONOMIC HIGHLIGHTS

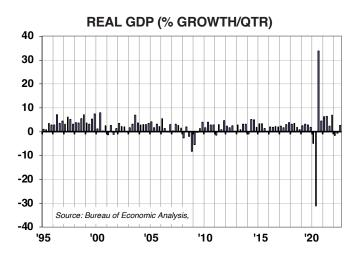
November 7, 2022 Vol. 89, No. 160

GDP POSITIVE IN 3Q AFTER TWO DOWN QUARTERS

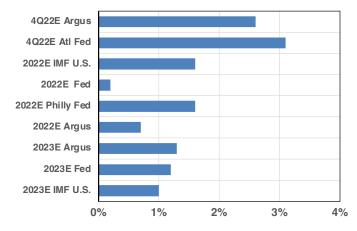
U.S. GDP expanded in the third quarter at an annualized rate of 2.6%, according to the "advance" estimate released by the Bureau of Economic Analysis. The reading reverses two consecutive quarters of contracting GDP. Pockets of strength in the third quarter included personal consumption expenditures on services; investment into equipment and intellectual property products; net exports; and government spending. Segments of the economy that struggled included PCE-durable goods; PCE-nondurable goods; residential investment; and investment in structures. In our view, the report indicates that the economy can avoid a recession as long as interest rates don't go too much higher.

MODEST UPTICK IN OUTLOOK

Based on our review of the latest economic fundamentals, our forecast for GDP growth in 2022 is now 0.7%, up from our prior forecast of negative 0.2%. In 2023, we look for a negative reading in the first quarter followed by improvement as the year progresses. Our 2023 GDP estimate is now 1.3%. The Fed is combating inflation with aggressive interest-rate hikes. Our concern is that the central bank is raising rates too quickly and will send the U.S. economy into recession in 2023. If that occurs, we would expect to see the unemployment rate head back toward 6.0% over the next few quarters. Our estimates are generally in the range of other forecasters.



GDP ESTIMATES



Thomas Fisher, SVP / Chief Investment Officer	
Drew Brahos, SVP / Sr. Portfolio Manager	(805) 979-4473 · dbrahos@montecito.bank
Scott Estby, SVP / Sr. Portfolio Manager	
Lisa Harwood, SVP / Sr. Portfolio Manager	(805) 564-7304 · Iharwood@montecito.bank
Albert Chu, VP / Sr. Portfolio Manager	
Rick Weber, VP / Portfolio Manager	
Luca Romani / Portfolio Manager	(805) 560-3497 · Iromani@montecito.bank

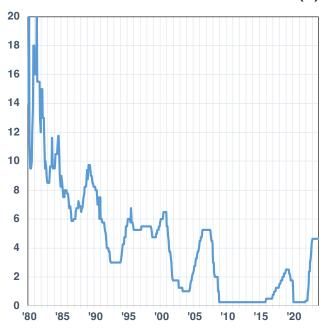
ONCE AGAIN, 75 BASIS POINTS

As expected, the Federal Reserve raised the federal funds rate by 75 basis points (for the fourth time in a row) to 3.75%-4.00%. In its announcement, the Fed said that "ongoing increases in the target range will be appropriate" and that it was "strongly committed" to returning inflation to its 2% target. In his post-announcement press conference, Fed Chairman Powell doubled down on the bank's hawkish stance, saying that it was "very premature" to talk about pausing rate hikes. We remain concerned that the Fed is disregarding its other mandate (full employment) as it fights high prices. Already, the rate hikes in 2022 have brought growth in the housing market to a standstill. Will the consumer sector be next? Our forecasts call for one more big rate hike this year (50 basis points in December) and a 25-basis-point increase in 2024. Anything more could send the unemployment rate back toward 6.0%.

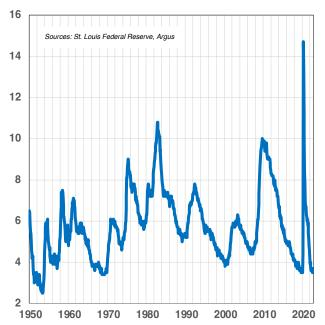
261,000 NEW JOBS IN OCTOBER

The U.S. economy generated a solid 261,000 new jobs in October, ahead of consensus expectations and above our forecast of 200,000. The unemployment rate ticked higher to 3.7%. Average hourly earnings increased 12 cents from the prior month and 4.7% from the prior year, down from 5.0% growth in September. Revisions for August and September added 29,000 jobs. In October, employment gains occurred in leisure and hospitality, professional and business services, healthcare, manufacturing, and social assistance. The retail and construction industries were relatively steady in terms of employment. The growth in payrolls, though down from a revised 315,000 in September, suggests that the consumer sector is likely to remain on a growth track for the next quarter or two -- despite the impact of Fed rate hikes, the Russian invasion of Ukraine, and high prices at the gas pump (and almost everywhere else).

FEDERAL FUNDS TARGET RATE & FORECASTS (%)



U.S. UNEMPLOYMENT RATE (%)



HOLIDAY SHOPPING OUTLOOK

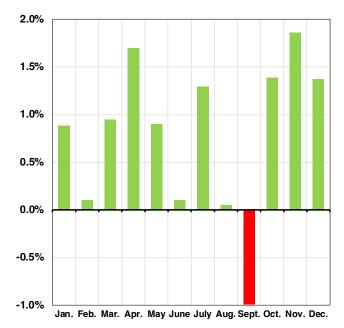
The fourth guarter is the most important period of the year for the retail industry, and stores can record as much as 30%-45% of their annual sales during the holiday season. Sales typically grow from the prior year, and the average annual sales gain over the past 20 years has been 4%. The high was 14% (in the pandemic recovery year of 2021) and the low was negative 5% (as the economy entered the Great Recession in 2008). This year, Argus Senior Consumer Analyst Christopher Graja, CFA, expects a higher-than-average sales increase of 5%, based largely on continued low unemployment. There are three key categories in Chris's forecast: grocery stores, general merchandise, and e-commerce, where he expects growth of 7%, 4%, and 5%, respectively. The forecasts exclude gasoline, restaurants, and car dealers. Mastercard also provides forecasts -- and it expects in-store sales to grow 7.9% this holiday season. That is faster than its forecast of 4.2% growth in e-commerce sales. According to MasterCard, in-store sales should also benefit from the return of "door-buster" deals.

HOLIDAY SHOPPING TRENDS

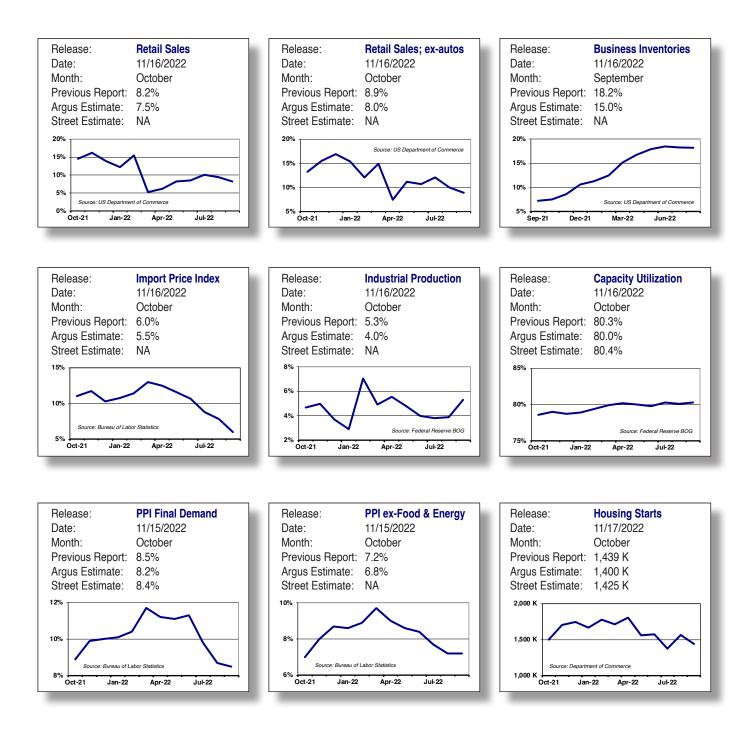
INVESTORS LIKE NOVEMBER

The U.S. stock market tends to rise, as a profitable October demonstrated. This long-term upward trajectory has its foundation in the country's democratic political system and its market-based capitalist economy. In theory, the stock market efficiently allocates the nation's capital to generate solid investment returns. Theory typically turns into reality in November, which since 1980 has been the best month for equity performance, with an average 1.9% gain, ahead of April (up 1.7%), December (up 1.4%), October (up 1.4%), and July (up 1.3%). November's batting average is high as well: stocks rise during the month 71% of the time. The best Novembers have been 1980 (up 10.2%), 2001 (up 7.5%), 1996 (up 7.3%), 1985 (up 6.5%), and 1998 (up 5.9%). There have been some clunkers: 2000 (down 8%), 2008 (down 7.5%), and 1987 (down 5.9%). Last year, the S&P 500 declined 0.8% for the month. November usually starts at a fast pace, as some companies are still reporting 3Q earnings and nonfarm payrolls are reported. This year, midterm elections and the Federal Reserve will play a role.

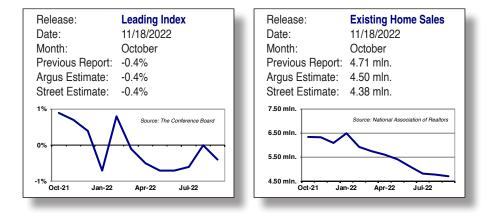
AVERAGE MONTHLY STOCK-MARKET APPRECIATION



ECONOMIC TRADING CALENDAR



Previous Week's Releases and Next Week's Releases on next page.



Previous Week's Releases

			Previous	Argus	Street	
Date	Release	Month	Report	Estimate	Estimate	Actual
10-Nov	Consumer Price Index	October	8.2%	8.0%	8.0%	NA
	CPI ex-Food & Energy	October	6.6%	6.4%	6.5%	NA
11-Nov	U. of Michigan Sentiment	November	59.9	59.0	60.0	NA

Next Week's Releases

			Previous	Argus	Street	
Date	Release	Month	Report	Estimate	Estimate	Actual
23-Nov	Durable Goods Orders	October	11.6%	NA	NA	NA
	New Home Sales	October	603 K	NA	NA	NA

This information is not meant as a guide to investing, or as a source of specific investment recommendations, and Montecito Bank & Trust make no implied or express recommendations concerning the manner in which any client's accounts should or would be handled, as appropriate investment decisions depend upon the client's investment objectives. The information is general in nature and is not intended to be, and should not be construed as, legal or tax advice. In addition, the information is subject to change and, although based upon information that Montecito Bank & Trust consider reliable, is not guaranteed as to accuracy or completeness. Montecito Bank & Trust make no warranties with regard to the information or results obtained by its use and disclaims any liability arising out of your use of, or reliance on, the information. Argus Research Co. (ARC) is an independent investment research provider whose parent company, Argus Investors' Counsel, Inc. (AIC), is registered with the U.S. Securities and Exchange Commission. Argus Investors' Counsel is a subsidiary of The Argus Research Group, Inc. Neither The Argus Research Group nor any affiliate is a member of the FINRA or the SIPC. Argus Research is not a registered broker dealer and does not have investment banking operations. The Argus trademark, service mark and logo are the intellectual property of The Argus Research Group, Inc. The information contained in this research report is produced and copyrighted by Argus Research Co., and any unauthorized use, duplication, redistribution or disclosure is prohibited by law and can result in prosecution. This report is not an offer to sell or a solicitation of an offer to buy any security. Argus may issue or may have issued other reports that are inconsistent with or may reach different conclusions than those represented in this report, and all opinions are reflective of judgments made on the original date of publication. Argus shall accept no liability for any loss arising from the use of this report, nor shall Argus treat all recipients of this report as customers simply by virtue of their receipt of this material. Investments involve risk and an investor may incur either profits or losses. Past performance should not be taken as an indication or guarantee of future performance. Argus Investors' Counsel (AIC), a portfolio management business based in Stamford, Connecticut, is a customer of Argus Research Co. (ARC), based in New York. Argus Investors' Counsel pays Argus Research Co. for research used in the management of the AIC core equity strategy and model portfolio and UIT products, and has the same access to Argus Research Co. reports as other customers. However, clients and prospective clients should note that Argus Investors' Counsel and Argus Research Co., as units of The Argus Research Group, have certain employees in common, including those with both research and portfolio management responsibilities, and that Argus Research Co. employees participate in the management and marketing of the AIC core equity strategy and UIT and model portfolio products.